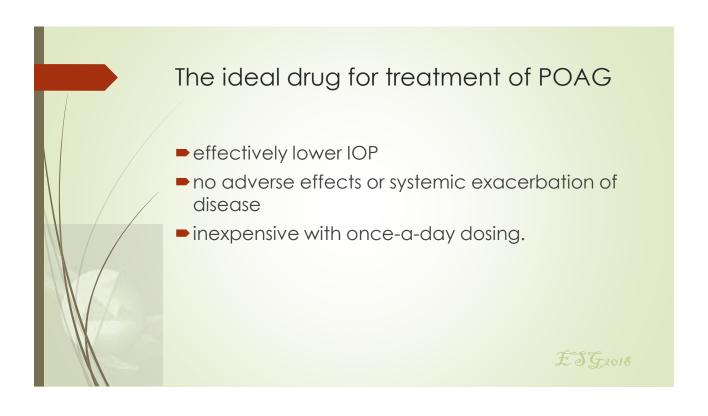
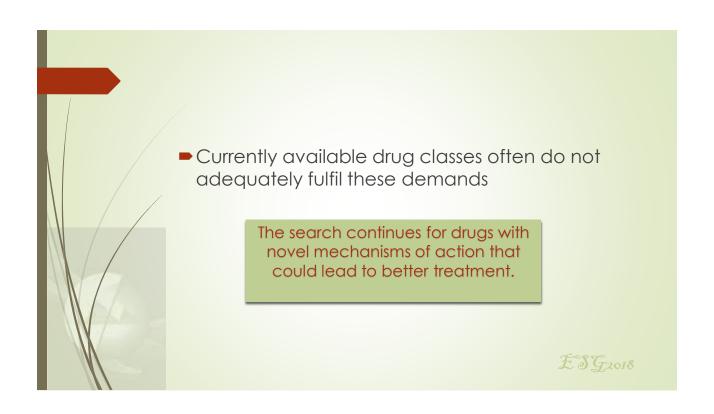
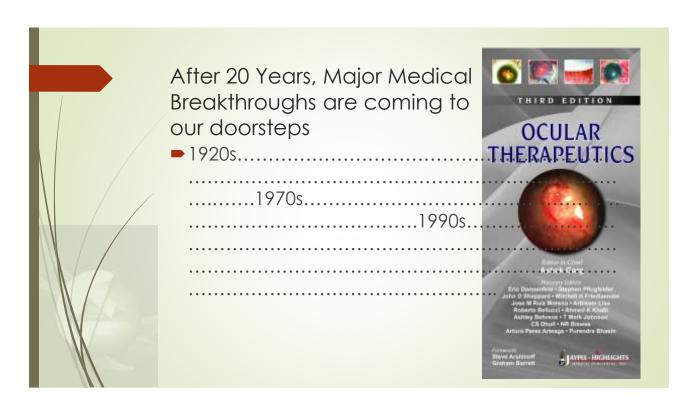
The New Horizons of Medical Therapy in Glaucoma An Update on Current and Near Future Medical Therapy in POAG No Financial interest














Alternative therapies that offer long-term IOP lowering while removing the patient from the drug delivery system are moving forward in development. These include gene therapy and stem cell strategies, which could ease or eliminate the burden of topical drop selfadministration for several years

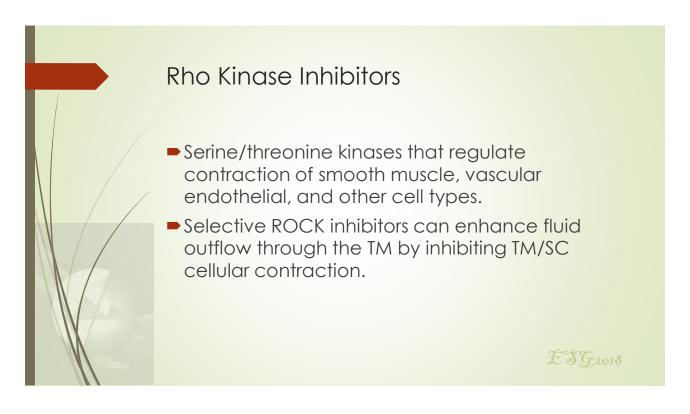
£35,2018



Novel formulations and devices are in development that aim for controlled, steady state delivery of therapeutics over periods of months. The future of glaucoma therapy is focusing on an increase in specificity for the individual patient: their type of glaucoma; underlying mechanisms; genetic make-up; comorbid conditions; and rate of progression

ESG2018







Ripasudil hydrochloride hydrate

- Ripasudil hydrochloride hydrate (Glanatec, Kowa), is a specific ROCK inhibitor, studies by Prof. Tanihara, Kumamoto University, Japan
- approved for use in Japan since 2014, already second-line drug for glaucoma treatment there


£352018

Netarsudil

- Rhopressa 0.02%; Aerie Pharmaceuticals, approved by the FDA in December 2017
- both a Rho-associated protein kinase (ROCK) inhibitor and a norepinephrine transport (NET) inhibitor; both novel pathways
- (Roclatan netarsudil 0.02% and latanoprost ophthalmic solution 0.005%, Aerie Pharmaceuticals)
 The MERCURY 1 study: 65% of patients receiving Poolatan

The MERCURY 1 study: 65% of patients receiving Roclatan achieved a 30% reduction compared to 37% with latanoprost

ETG2018



Rho Kinase Inhibitors

- reduces IOP specifically by improving outflow of the trabecular meshwork; the pathway from which most of the aqueous humor drains.
- decreasing production of aqueous humor
- decreasing episcleral venous pressure.
- ► Lowers low IOP (NTG)
- once daily

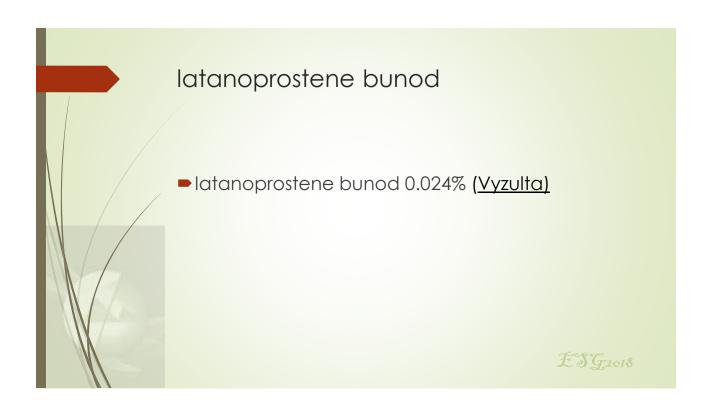
ESG2018

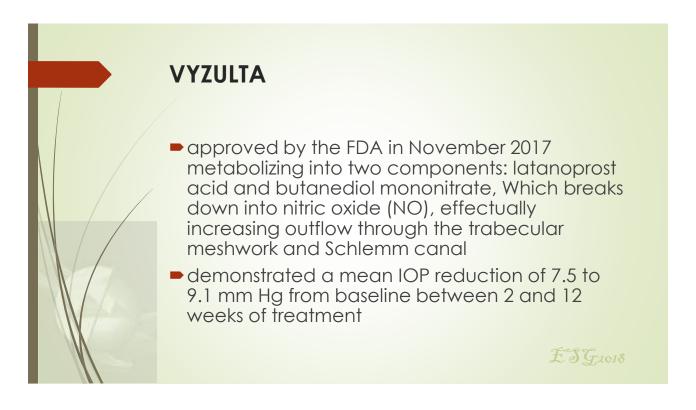


Nitric oxide (NO)

- decreases IOP via relaxation of the TM and decreases in TM cell volume, reducing outflow resistance.
- plays a role in the assembly and disassembly of interendothelial adherens junctions, which affects endothelial permeability.

ETG2018







Adenosine Agoists

- (Trabodenoson) is a highly selective adenosine A1 receptor agonist that engenders an upregulation of protease A and matrix metalloproteinase-2 (MMP-2) in target cells.
- The proteases digest and remove hydrolyzed collagen type IV, a major component of the resistive ECM in the TM

Phase II trials


£362018

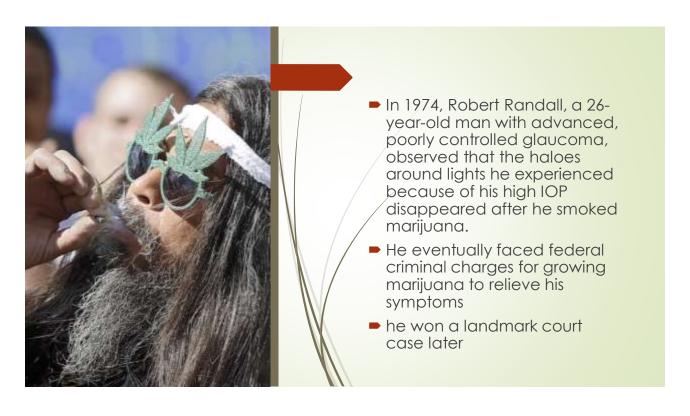


DRUG DELIVERY IMPLANTS

- The bimatoprost ring
- ENV515 (Envisia) is an intracamerally injected biodegradable proprietary Particle Replication In Non-Wetting Templates (PRINT) nanoparticle with an extended release formulation of travoprost.
- iDose (Glaukos) is another sustained release travoprost intraocular implant at the phase 2 clinical trial stage.

ETG2018



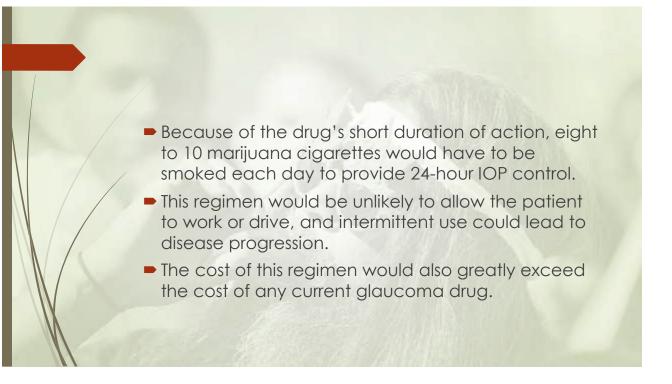



Marijuana and Glaucoma

■ In 1971, first report that smoking marijuana could lower IOP

Hepler RS, Frank IR. Marihuana smoking and intraocular pressure. JAMA 1971;217(10):1392.







- To solve these problems, the University of British Colombia team developed a hydrogel filled with thousands of nanoparticles containing cannabigerolic acid (CBGA), a cannabis compound that has shown promise in relieving glaucoma symptoms
- Tried on donated pig corneas, the drug was absorbed quickly and reached the back of the eye.

ESG2018



"After 20 years of silence, there is a wave of newly introduced drug families already approved by drug regulating authorities around the world. Others are underway. This wave is coming to the aid of glaucoma patients and specialists..

£35,2018



